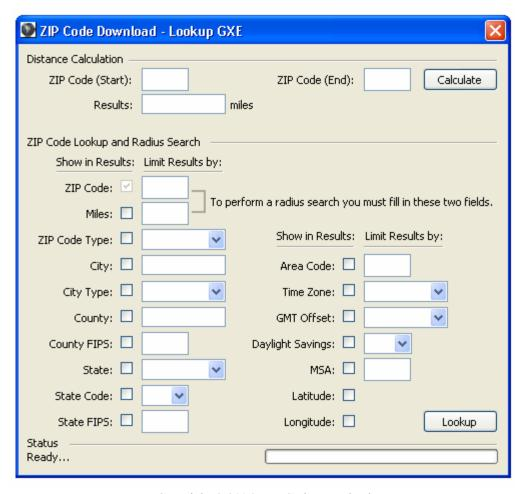


Lookup GXE

http://www.zipcodedownload.com/Products/Family/Lookup/

User's Guide



Copyright © 2006, ZIP Code Download All Rights Reserved. Updated March 2006

ZIP Code Download Lookup GXE

Since its introduction, ZIP Code Download's Lookup GXE has become one of our most popular products. Lookup GXE gives you the power to perform complex lookups involving distance searches, radius searches, and ZIP Code-related information. It gives you the ability to quickly and easily load the results into your favorite programs - like Microsoft Excel, Lotus Notes, Access, Oracle, or many other programs.

This User Guide will walk you through the steps required to perform the different searches available with the Lookup GXE.

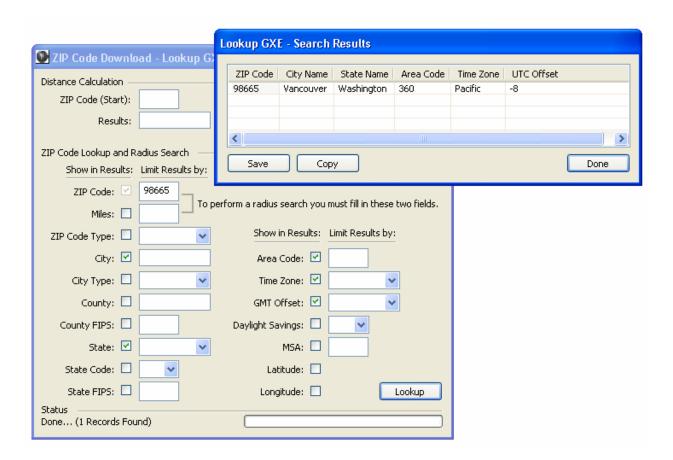
User's Guide Contents

| Performing a Lookup | 3 |
|--|----|
| Limiting Results in a Lookup Search | 4 |
| Calculating the Distance Between Two ZIP Codes | 5 |
| Performing a Simple Radius Search | 6 |
| Retrieving Information with a Radius Search | 7 |
| Limiting Results in a Radius Search | 8 |
| Exporting Data | 9 |
| Importing Data into Excel | 10 |
| Field Definitions | 11 |
| MSA Code Descriptions | 14 |
| Undates for the Lookup GXE | |



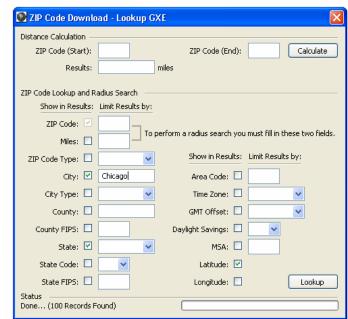
Performing a Lookup

- 1. Enter the center ZIP Code in the 'ZIP Code' box of the *ZIP Code Lookup and Radius Search* section of the Lookup GXE.
- 2. Check the boxes next to the information the you would like to look up (ZIP Code Type, City, City Type, County, County FIPS, State, State Code, State FIPS, Area Code, Time Zone, GMT Offset, Daylight Savings, MSA, Latitude, Longitude).
- 3. Click "Lookup"
- 4. The results will display in another box.



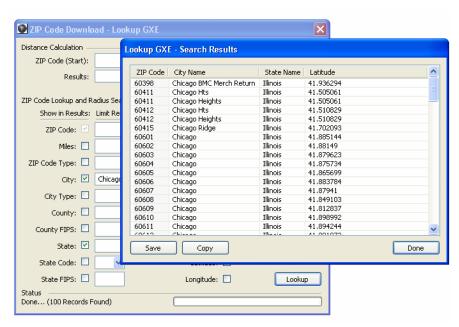
Limiting Results in a Lookup Search

- 1. Check the boxes next to the information you would like to retrieve from the database (ZIP Code Type, City, City Type, County, County FIPS, State, State Code, State FIPS, Area Code, Time Zone, GMT Offset, Daylight Savings, MSA, Latitude, Longitude). ZIP Code will marked by default.
- 2. Enter the information that you would like to limit in the corresponding text box.



For example, if you would like to limit the results to a certain state, check the "State" or "State Code" box and select the state you would like returned.

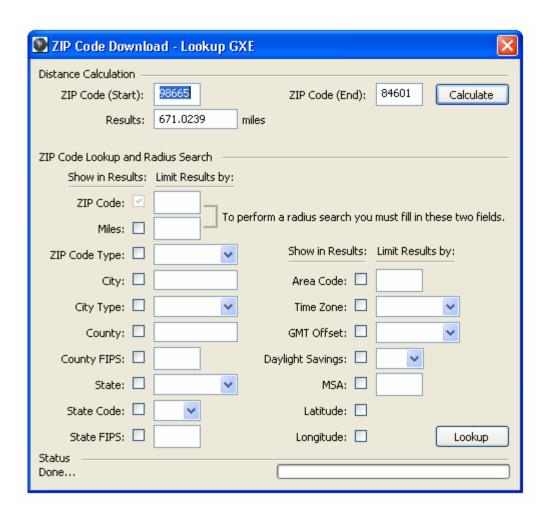
- 3. Click "Lookup"
- 4. The ZIP Codes and related information for the limits specified will open in a new window.



Calculating the Distance Between Two ZIP Codes

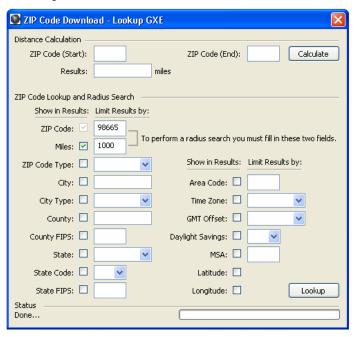
- 1. Enter first ZIP Code in the 'ZIP Code (Start):' box in the *Distance Calculation* section.
- 2. Enter the second ZIP Code in the 'ZIP Code (End):' box in the *Distance Calculation* section.
- 3. Hit "Calculate"

The distance between the two ZIP Codes will be in the "Results" box. This distance is calculated in miles.

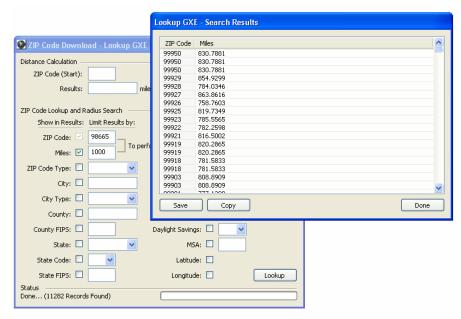


Performing a Simple Radius Search

- 1. Enter the center ZIP Code in the 'ZIP Code' box of the *ZIP Code Lookup and Radius Search* section of the Lookup GXE.
- 2. Check the 'Miles' box and enter the number of miles you would like to search in the adjacent text field.

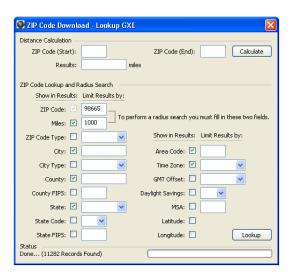


- 3. Click "Lookup"
- 4. The ZIP Codes in the radius specified will open in a new window.

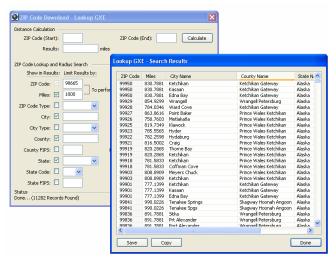


Retrieving Information with a Radius Search

- 1. Enter the center ZIP Code in the 'ZIP Code' box of the *ZIP Code Lookup and Radius Search* section of the Lookup GXE.
- 2. Check the 'Miles' box and enter the number of miles you would like to search in the adjacent text field.
- 3. Check the boxes next to the information you would like to retrieve from the database (ZIP Code Type, City, City Type, County, County FIPS, State, State Code, State FIPS, Area Code, Time Zone, GMT Offset, Daylight Savings, MSA, Latitude, Longitude).



- 3. Click "Lookup"
- 4. The ZIP Codes and related information in the radius specified will open in a new window.

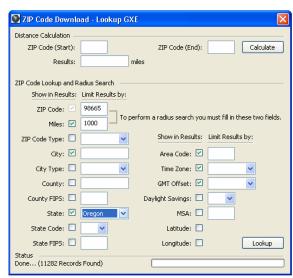


Limiting Results in a Radius Search

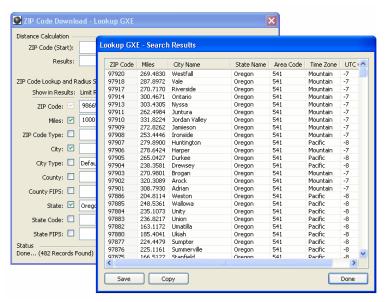
- 1. Enter the center ZIP Code in the 'ZIP Code' box of the *ZIP Code Lookup and Radius Search* section of the Lookup GXE.
- 2. Check the 'Miles' box and enter the number of miles you would like to search in the adjacent text field.
- 3. Check the boxes next to the information you would like to retrieve from the database (ZIP Code Type, City, City Type, County, County FIPS, State, State Code, State FIPS, Area Code, Time Zone, GMT

Offset, Daylight Savings, MSA, Latitude, Longitude).

4. Enter the information that you would like to limit in the corresponding text box. For example, if you would like to limit the results to a certain state, check the "State" or "State Code" box and select the state you would like returned.



- 5. Click "Lookup"
- 6. The ZIP Codes and related information in the radius specified will open in a new window.

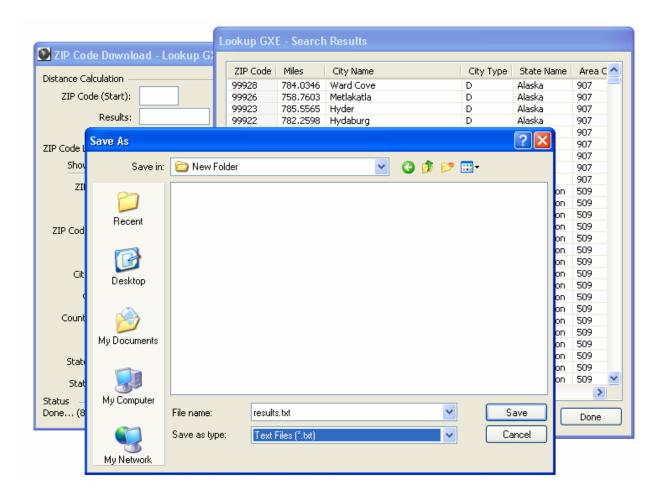


Exporting Data

Exporting data from the Lookup GXE is easy.

- 1. Run a lookup query following the directions in this manual.
- 2. Click "Save"
- 3. A box will open that allows you to save the results as a .txt document.
- 4. Click "Save" again.

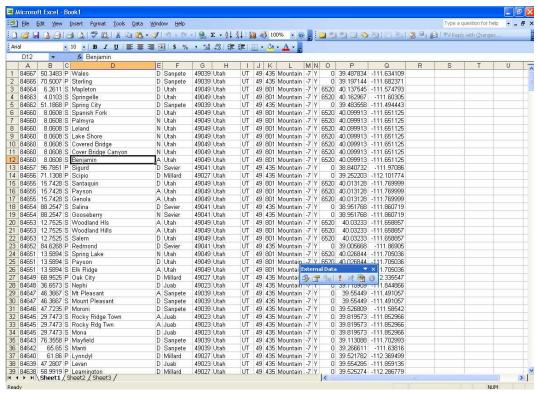
The results will be available to be viewed as a text file or imported into other programs, such as Excel.



Importing Data into Excel

After exporting information from the Lookup GXE, you may want to import the data into a spreadsheet program to manipulate it. Here are instructions for importing the data into Microsoft Excel.

- 1. Perform the desired lookup and export the data following the instructions in this guide.
- 2. Open Microsoft Excel
- 3. Select 'Import External Data' from the 'Data' dropdown menu and then select 'Import Data'
- 4. Select the file where you saved the data
- 5. In the Text Import Wizard, choose 'Delimited' as the data type and click 'Next'
- 6. Check the box 'Tab' as the delimiter. The chart should show the data fields in the appropriate columns.
- 7. Click "Finish" and select the cell where you would like the import to start
- 8. The data will now be in the appropriate columns.



Field Definitions

ZIP Code—ZIP stands for "Zoning Information Plan". It is used to signify a delivery route in the United States as designated by the USPS. In most cases a ZIP Code is a geographic region with a center point.

ZIP Code Type—The USPS has assigned each ZIP Code a "type." Why? It helps them sort mail more quickly.

- S Standard A "standard" ZIP Code is what most people think of when they talk about ZIP Codes essentially a town, city, or a division of a city that has mail service.
- **P** PO Box Only Rural towns, groups of towns, or even high-growth areas of cities are given a "PO Box Only" ZIP Code type.
- U Unique Companies, organizations, and institutions that receive large quantities of mail are given a "unique" ZIP Code type.
- M Military Military bases overseas and often vessels and ships are given a "military" ZIP Code type.

City—The name of the city (and in some cases, organization) designated by that ZIP Code or postal code.

City Type—In many cases, a ZIP Code can have multiple "names", meaning cities, towns, or subdivisions, in its boundaries. However, it will ALWAYS have exactly 1 "default" name.

- **D** Default This is the "preferred" name by the USPS for a city. Each ZIP Code has one and only one "default" name. In most cases, this is what people who live in that area call the city as well.
- A Acceptable This name can be used for mailing purposes. Often times alternative names are large neighborhoods or sections of the city/town. In some cases a ZIP Code may have several "acceptable" names which is used to group towns under one ZIP Code.
- N Not Acceptable A "not acceptable" name is, in many cases, a nickname that residents give that location. According to the USPS,

you should NOT send mail to that ZIP Code using the "not acceptable" name when mailing.

County—A county is the largest administrative division in most states. Each ZIP Code in our database is assigned to one county. If a ZIP Code covers two counties, the "primary" county is used.

County FIPS—Each county in the United States is assigned a unique number for identification purposes - a "Federal Information Processing Standards" or FIPS code. The County FIPS code is a combination of a 2-digit state FIPS code as well as a 3-digit county code as designated by the National Institute of Standards and Technology (NIST).

State—A state in our database is a state, territory, province, or region as designated by the USPS. The database includes all United States territories and possessions that have been assigned ZIP Codes.

State Code—A state code or abbreviation is a two character designation for that state - for example, California is CA and Texas is TX, etc. State FIPS—A state FIPS is a two-digit code used to uniquely define each state as designated by the National Institute of Standards and Technology (NIST).

Area Code—The area code listed in our database is the primary or foremost area code for each ZIP Code. If multiple area codes belong to one ZIP Code, only the primary is listed.

Time Zone—The time zone to which that ZIP Code belongs. Only the primary time zone is listed for each ZIP Code.

GMT Offset—The GMT offset is the number of hours the particular ZIP Code is from Universal Time Co-ordinated (UTC), the international time standard, also known as Greenwich Meridian Time (GMT).

Daylight Savings—The daylight savings time flag indicates if a particular ZIP Code "obeys", or, in other words adjusts their clocks forward and back with the seasons. This information is particularly useful to determine time in other time zones with areas that may or may not use daylight savings time - for example, Arizona, Hawaii, and, of all places - Indiana.

MSA—MSAs or Metropolitan Statistical Areas, are 4-digit codes assigned to the roughly 340 metropolitan areas as designated by the Office of Management and Budget (OMB). They are primarily used to group cities together for statistical purposes or types of analysis. Latitude and longitude are a much more efficient way of accomplishing the same task.

Latitude—The daylight savings time flag indicates if a particular ZIP Code "obeys", or, in other words adjusts their clocks forward and back with the seasons. This information is particularly useful to determine time in other time zones with areas that may or may not use daylight savings time - for example, Arizona, Hawaii, and, of all places - Indiana.

Longitude—The longitude coordinate listed is an exact east/west point (to 6 decimal places) on the globe of the centroid or "middle" of the ZIP Code.

MSA Code Descriptions

| 0040 | Abilene,TX MSA | | 1350 | Casper,WY MSA |
|--|--|--------|--|---|
| 0060 | Aguadilla, PR MSA | | 1360 | Cedar Rapids, IA MSA |
| 0080 | Akron, OH SMSA | | 1400 | Champaign-Urbana, IL MSA |
| 0120 | Albany,GA MSA | | 1440 | Charleston-North Charleston, SC MSA |
| 0160 | Albany-Schenectady-Troy, NY | MSA | 1480 | Charleston, WV MSA |
| 0200 | Albuquerque, NM MSA | | 1520 | Charlotte-Gastonia-Rock Hill, NC-SC |
| 0220 | Alexandria, LA MSA | 2.50.1 | 4 = 40 | MSA |
| 0240 | Allentown-Bethlehem-Easton, PA | MSA | 1540 | Charlottesville, VA MSA |
| 0280 | Altoona,PA MSA | | 1560 | Chattanooga, TN-GA MSA |
| 0320 | Amarillo, TX MSA | | 1580 | Cheyenne, WY MSA |
| 0380 | Anchorage, AK MSA | | 1600 | Chicago, IL SMSA |
| 0440 | Ann Arbor, MI SMSA | | 1620 | Chico-Paradise, CA MSA |
| 0450 | Anniston, AL MSA | 3.60.4 | 1640 | Cincinnati, OH-KY-IN SMSA |
| 0460 | Appleton-Oshkosh-Neenah, WI | MSA | 1660 | Clarksville-Hopkinsville, TN-KY MSA |
| 0470 | Arecibo,PR MSA | | 1680 | Cleveland, OH SMSA |
| 0480 | Asheville, NC MSA | | 1720 | ColoradoSprings, CO MSA |
| 0500 | Athens,GA MSA | | 1740 | Columbia, MO MSA |
| 0520 | Atlanta,GA MSA | | 1760 | Columbia, SC MSA |
| 0560 | AtlanticCity, NJ MSA | | 1800 | Columbus, GA-AL MSA |
| 0580 | Auburn-Opelika, AL MSA | | 1840 | Columbus, OH MSA |
| 0600 | Augusta-Aiken, GA-SC MSA | | 1880 | Corpus Christi, TX MSA |
| 0640 | Austin-San Marcos, TX MSA | | 1890 | Corvallis, OR MSA |
| 0680 | Bakersfield, CA MSA | | 1900 | Cumberland, MD-WV MSA |
| 0720 | Baltimore, MD MSA | | 1920 | Dallas-Fort Worth, TX SMSA |
| 0730 | Bangor,ME MSA | | 1930 | Danbury, CT SMSA |
| 0740 | Barnstable-Yarmouth, MAMSA | | 1950 | Danville, VA MSA |
| 0760 | Baton Rouge, LAMSA | MCA | 1960 | Davenport-Moline-Rock Island, IA-IL |
| 0840 | Beaumont-Port Arthur, TX | MSA | 2000 | MSA |
| 0860 | Bellingham, WA MSA | | 2000 | Dayton-Springfield, OH MSA |
| | | | 2020 | |
| 0870 | Benton Harbor, MI MSA | | 2020 | DaytonaBeach, FL MSA |
| 0875 | Bergen-Passaic PMSA | | 2030 | DaytonaBeach, FL MSA Decatur, AL MSA |
| 0875 0880 | Bergen-Passaic PMSA Billings, MT MSA | MCA | 2030 2040 | DaytonaBeach, FL MSA Decatur,AL MSA Decatur,IL MSA |
| 0875 0880 0920 | Bergen-Passaic PMSA Billings, MT MSA Biloxi-Gulfport-Pascagoula, MS | MSA | 2030 2040 2080 | DaytonaBeach, FL MSA Decatur,AL MSA Decatur,IL MSA Denver-Boulder, CO SMSA |
| 0875 0880 0920 0960 | Bergen-Passaic PMSA Billings, MT MSA Biloxi-Gulfport-Pascagoula, MS Binghamton, NY MSA | MSA | 2030 2040 2080 2120 | DaytonaBeach, FL MSA Decatur,AL MSA Decatur,IL MSA Denver-Boulder, CO SMSA Des Moines, IA MSA |
| 0875 0880 0920 0960 1000 | Bergen-Passaic PMSA Billings, MT MSA Biloxi-Gulfport-Pascagoula, MS Binghamton, NY MSA Birmingham, AL MSA | MSA | 2030 2040 2080 2120 2160 | DaytonaBeach, FL MSA Decatur,AL MSA Decatur,IL MSA Denver-Boulder, CO SMSA Des Moines, IA MSA Detroit, MI SMSA |
| 0875 0880 0920 0960 1000 1010 | Bergen-Passaic PMSA Billings, MT MSA Biloxi-Gulfport-Pascagoula, MS Binghamton, NY MSA Birmingham, AL MSA Bismarck, ND MSA | MSA | 2030 2040 2080 2120 2160 2180 | DaytonaBeach, FL MSA Decatur,AL MSA Decatur,IL MSA Denver-Boulder, CO SMSA Des Moines, IA MSA Detroit, MI SMSA Dothan,AL MSA |
| 0875 0880 0920 0960 1000 1010 1020 | Bergen-Passaic PMSA Billings, MT MSA Biloxi-Gulfport-Pascagoula, MS Binghamton, NY MSA Birmingham, AL MSA Bismarck, ND MSA Bloomington, IN MSA | MSA | 2030 2040 2080 2120 2160 2180 2190 | DaytonaBeach, FL MSA Decatur,AL MSA Decatur,IL MSA Denver-Boulder, CO SMSA Des Moines, IA MSA Detroit, MI SMSA Dothan,AL MSA Dover, DE MSA |
| 0875 0880 0920 0960 1000 1010 1020 1040 | Bergen-Passaic PMSA Billings, MT MSA Biloxi-Gulfport-Pascagoula, MS Binghamton, NY MSA Birmingham, AL MSA Bismarck, ND MSA Bloomington, IN MSA Bloomington-Normal, IL MSA | MSA | 2030 2040 2080 2120 2160 2180 2190 2200 | DaytonaBeach, FL MSA Decatur,AL MSA Decatur,IL MSA Denver-Boulder, CO SMSA Des Moines, IA MSA Detroit, MI SMSA Dothan,AL MSA Dover, DE MSA Dubuque,IA MSA |
| 0875 0880 0920 0960 1000 1010 1020 1040 1080 | Bergen-Passaic PMSA Billings, MT MSA Biloxi-Gulfport-Pascagoula, MS Binghamton, NY MSA Birmingham, AL MSA Bismarck, ND MSA Bloomington, IN MSA Bloomington-Normal, IL MSA Boise City, ID MSA | MSA | 2030 2040 2080 2120 2160 2180 2190 2200 2240 | DaytonaBeach, FL MSA Decatur,AL MSA Decatur,IL MSA Denver-Boulder, CO SMSA Des Moines, IA MSA Detroit, MI SMSA Dothan,AL MSA Dover, DE MSA Dubuque,IA MSA Duluth-Superior, MN-WI MSA |
| 0875 0880 0920 0960 1000 1010 1020 1040 1080 1120 | Bergen-Passaic PMSA Billings, MT MSA Biloxi-Gulfport-Pascagoula, MS Binghamton, NY MSA Birmingham, AL MSA Bismarck, ND MSA Bloomington, IN MSA Bloomington-Normal, IL MSA Boise City, ID MSA Boston, MA SMSA | MSA | 2030 2040 2080 2120 2160 2180 2190 2200 2240 2281 | DaytonaBeach, FL MSA Decatur,AL MSA Decatur,IL MSA Denver-Boulder, CO SMSA Des Moines, IA MSA Detroit, MI SMSA Dothan,AL MSA Dover, DE MSA Dubuque,IA MSA Duluth-Superior, MN-WI MSA Dutchess County, NY PMSA |
| 0875 0880 0920 0960 1000 1010 1020 1040 1080 1120 1125 | Bergen-Passaic PMSA Billings, MT MSA Biloxi-Gulfport-Pascagoula, MS Binghamton, NY MSA Birmingham, AL MSA Bismarck, ND MSA Bloomington, IN MSA Bloomington-Normal, IL MSA Boise City, ID MSA Boston, MA SMSA Boulder-Longmont PMSA | MSA | 2030 2040 2080 2120 2160 2180 2190 2200 2240 2281 2290 | DaytonaBeach, FL MSA Decatur,AL MSA Decatur,IL MSA Denver-Boulder, CO SMSA Des Moines, IA MSA Detroit, MI SMSA Dothan,AL MSA Dover, DE MSA Dubuque,IA MSA Duluth-Superior, MN-WI MSA Dutchess County, NY PMSA Eau Claire, WI MSA |
| 0875 0880 0920 0960 1000 1010 1020 1040 1080 1120 1125 1145 | Bergen-Passaic PMSA Billings, MT MSA Biloxi-Gulfport-Pascagoula, MS Binghamton, NY MSA Birmingham, AL MSA Bismarck, ND MSA Bloomington, IN MSA Bloomington-Normal, IL MSA Boise City, ID MSA Boston, MA SMSA Boulder-Longmont PMSA Brazoria, TX PMSA | MSA | 2030 2040 2080 2120 2160 2180 2190 2200 2240 2281 2290 2320 | DaytonaBeach, FL MSA Decatur,AL MSA Decatur,IL MSA Denver-Boulder, CO SMSA Des Moines, IA MSA Detroit, MI SMSA Dothan,AL MSA Dover, DE MSA Dubuque,IA MSA Duluth-Superior, MN-WI MSA Dutchess County, NY PMSA Eau Claire, WI MSA El Paso,TX MSA |
| 0875 0880 0920 0960 1000 1010 1020 1040 1080 1120 1125 1145 1150 | Bergen-Passaic PMSA Billings, MT MSA Binghamton, NY MSA Binghamton, NY MSA Bismarck, ND MSA Bloomington, IN MSA Bloomington-Normal, IL MSA Boise City, ID MSA Boston, MA SMSA Boulder-Longmont PMSA Brazoria, TX PMSA Bremerton, WA MSA | MSA | 2030 2040 2080 2120 2160 2180 2190 2200 2240 2281 2290 2320 2330 | DaytonaBeach, FL MSA Decatur,AL MSA Decatur,IL MSA Denver-Boulder, CO SMSA Des Moines, IA MSA Detroit, MI SMSA Dothan,AL MSA Dover, DE MSA Dubuque,IA MSA Duluth-Superior, MN-WI MSA Dutchess County, NY PMSA Eau Claire, WI MSA El Paso,TX MSA Elkhart-Goshen, IN MSA |
| 0875 0880 0920 0960 1000 1010 1020 1040 1120 1125 1145 1150 1160 | Bergen-Passaic PMSA Billings, MT MSA Binghamton, NY MSA Binghamton, NY MSA Birmingham, AL MSA Bismarck, ND MSA Bloomington, IN MSA Bloomington-Normal, IL MSA Boise City, ID MSA Boise City, ID MSA Boston, MA SMSA Boulder-Longmont PMSA Brazoria, TX PMSA Bremerton, WA MSA Bridgeport-Milford, CT SMSA | MSA | 2030 2040 2080 2120 2160 2180 2190 2200 2240 2281 2290 2320 2330 2335 | DaytonaBeach, FL MSA Decatur,AL MSA Decatur,IL MSA Denver-Boulder, CO SMSA Des Moines, IA MSA Detroit, MI SMSA Dothan,AL MSA Dover, DE MSA Dubuque,IA MSA Duluth-Superior, MN-WI MSA Dutchess County, NY PMSA Eau Claire, WI MSA El Paso,TX MSA Elkhart-Goshen, IN MSA Elmira,NY MSA |
| 0875 0880 0920 0960 1000 1010 1020 1040 1120 1125 1145 1150 1160 1200 | Bergen-Passaic PMSA Billings, MT MSA Billings, MT MSA Biloxi-Gulfport-Pascagoula, MS Binghamton, NY MSA Birmingham, AL MSA Bismarck, ND MSA Bloomington, IN MSA Bloomington-Normal, IL MSA Boise City, ID MSA Boston, MA SMSA Boulder-Longmont PMSA Brazoria, TX PMSA Bremerton, WA MSA Bridgeport-Milford, CT SMSA Brockton, MA SMSA | | 2030 2040 2080 2120 2160 2180 2190 2200 2240 2281 2290 2320 2330 2335 2340 | DaytonaBeach, FL MSA Decatur,AL MSA Decatur,IL MSA Denver-Boulder, CO SMSA Des Moines, IA MSA Detroit, MI SMSA Dothan,AL MSA Dover, DE MSA Dubuque,IA MSA Duluth-Superior, MN-WI MSA Dutchess County, NY PMSA Eau Claire, WI MSA El Paso,TX MSA Elkhart-Goshen, IN MSA Elmira,NY MSA Enid, OK MSA |
| 0875 0880 0920 0960 1000 1010 1020 1040 1120 1125 1145 1150 1160 | Bergen-Passaic PMSA Billings, MT MSA Billings, MT MSA Biloxi-Gulfport-Pascagoula, MS Binghamton, NY MSA Birmingham, AL MSA Bismarck, ND MSA Bloomington, IN MSA Bloomington-Normal, IL MSA Boise City, ID MSA Boston, MA SMSA Boulder-Longmont PMSA Brazoria, TX PMSA Bremerton, WA MSA Bridgeport-Milford, CT SMSA Brockton, MA SMSA Brownsville-Harlingen-San Benito | | 2030 2040 2080 2120 2160 2180 2190 2200 2240 2281 2290 2320 2330 2335 2340 2360 | DaytonaBeach, FL MSA Decatur,AL MSA Decatur,IL MSA Denver-Boulder, CO SMSA Des Moines, IA MSA Detroit, MI SMSA Dothan,AL MSA Dover, DE MSA Dubuque,IA MSA Duluth-Superior, MN-WI MSA Dutchess County, NY PMSA Elau Claire, WI MSA Elkhart-Goshen, IN MSA Elmira,NY MSA Enid, OK MSA MSA MSA MSA MSA MSA MSA Erie, PA MSA |
| 0875 0880 0920 0960 1000 1010 1020 1040 1080 1120 1125 1145 1150 1160 1200 1240 | Bergen-Passaic PMSA Billings, MT MSA Billings, MT MSA Biloxi-Gulfport-Pascagoula, MS Binghamton, NY MSA Birmingham, AL MSA Bismarck, ND MSA Bloomington, IN MSA Bloomington-Normal, IL MSA Boise City, ID MSA Boston, MA SMSA Boulder-Longmont PMSA Brazoria, TX PMSA Bremerton, WA MSA Bridgeport-Milford, CT SMSA Brookton, MA SMSA Brownsville-Harlingen-San Benito, MSA | , TX | 2030 2040 2080 2120 2160 2180 2290 2240 2281 2290 2320 2330 2335 2340 2360 2400 | DaytonaBeach, FL MSA Decatur,AL MSA Decatur,IL MSA Denver-Boulder, CO SMSA Des Moines, IA MSA Detroit, MI SMSA Dothan,AL MSA Dover, DE MSA Dubuque,IA MSA Duluth-Superior, MN-WI MSA Dutchess County, NY PMSA Eau Claire, WI MSA Elkhart-Goshen, IN MSA Elmira,NY MSA Eugene-Springfield, OR MSA |
| 0875 0880 0920 0960 1000 1010 1020 1040 1080 1120 1125 1145 1150 1160 1200 1240 | Bergen-Passaic PMSA Billings, MT MSA Billings, MT MSA Biloxi-Gulfport-Pascagoula, MS Binghamton, NY MSA Birmingham, AL MSA Bismarck, ND MSA Bloomington, IN MSA Bloomington-Normal, IL MSA Boise City, ID MSA Boise City, ID MSA Boston, MA SMSA Boulder-Longmont PMSA Brazoria, TX PMSA Bremerton, WA MSA Bridgeport-Milford, CT SMSA Brockton, MA SMSA Brownsville-Harlingen-San Benito, MSA Bryan-College Station, TX | | 2030 2040 2080 2120 2160 2180 2190 2200 2240 2281 2290 2320 2330 2335 2340 2400 2440 | DaytonaBeach, FL MSA Decatur,AL MSA Decatur,IL MSA Denver-Boulder, CO SMSA Des Moines, IA MSA Detroit, MI SMSA Dothan,AL MSA Dover, DE MSA Dubuque,IA MSA Duluth-Superior, MN-WI MSA Dutchess County, NY PMSA Eau Claire, WI MSA Elhart-Goshen, IN MSA Elmira,NY MSA Eugene-Springfield, OR MSA Evansville-Henderson, IN-KY MSA |
| 0875 0880 0920 0960 1000 1010 1020 1040 1080 1120 1125 1145 1150 1160 1200 1240 | Bergen-Passaic PMSA Billings, MT MSA Billoxi-Gulfport-Pascagoula, MS Binghamton, NY MSA Birmingham, AL MSA Bismarck, ND MSA Bloomington, IN MSA Bloomington-Normal, IL MSA Boise City, ID MSA Boston, MA SMSA Boulder-Longmont PMSA Brazoria, TX PMSA Bremerton, WA MSA Bridgeport-Milford, CT SMSA Brockton, MA SMSA Brownsville-Harlingen-San Benito, MSA Bryan-College Station, TX Buffalo-Niagara Falls, NY MSA | , TX | 2030 2040 2080 2120 2160 2180 2190 2200 2240 2281 2290 2320 2330 2335 2340 2400 2440 2520 | DaytonaBeach, FL MSA Decatur,AL MSA Decatur,IL MSA Denver-Boulder, CO SMSA Des Moines, IA MSA Detroit, MI SMSA Dothan,AL MSA Dover, DE MSA Dubuque,IA MSA Duluth-Superior, MN-WI MSA Dutchess County, NY PMSA Eau Claire, WI MSA Elkhart-Goshen, IN MSA Elmira,NY MSA Enid, OK MSA Evansville-Henderson, IN-KY MSA Fargo-Moorhead, ND-MN MSA |
| 0875 0880 0920 0960 1000 1010 1020 1040 1125 1145 1150 1160 1200 1240 1260 1280 1305 | Bergen-Passaic PMSA Billings, MT MSA Billings, MSA Boston, MA SMSA Boulder-Longmont PMSA Brazoria, TX PMSA Brazoria, TX PMSA Bridgeport-Milford, CT SMSA Bridgeport-Milford, CT SMSA Brockton, MA SMSA Brownsville-Harlingen-San Benito, MSA Bryan-College Station, TX Buffalo-Niagara Falls, NY MSA Burlington, VT MSA | , TX | 2030 2040 2080 2120 2160 2180 2190 2200 2240 2281 2290 2320 2330 2335 2340 2400 2440 2520 2560 | DaytonaBeach, FL MSA Decatur,AL MSA Decatur,IL MSA Denver-Boulder, CO SMSA Des Moines, IA MSA Detroit, MI SMSA Dothan,AL MSA Dover, DE MSA Dubuque,IA MSA Dubuque,IA MSA Duluth-Superior, MN-WI MSA Dutchess County, NY PMSA Eau Claire, WI MSA El Paso,TX MSA Elkhart-Goshen, IN MSA Elmira,NY MSA Enid, OK MSA Evansville-Henderson, IN-KY Fargo-Moorhead, ND-MN MSA Fayetteville, NC MSA |
| 0875 0880 0920 0960 1000 1010 1020 1040 1080 1120 1125 1145 1150 1160 1200 1240 | Bergen-Passaic PMSA Billings, MT MSA Billoxi-Gulfport-Pascagoula, MS Binghamton, NY MSA Birmingham, AL MSA Bismarck, ND MSA Bloomington, IN MSA Bloomington-Normal, IL MSA Boise City, ID MSA Boston, MA SMSA Boulder-Longmont PMSA Brazoria, TX PMSA Bremerton, WA MSA Bridgeport-Milford, CT SMSA Brockton, MA SMSA Brownsville-Harlingen-San Benito, MSA Bryan-College Station, TX Buffalo-Niagara Falls, NY MSA | , TX | 2030 2040 2080 2120 2160 2180 2190 2200 2240 2281 2290 2320 2330 2335 2340 2400 2440 2520 | DaytonaBeach, FL MSA Decatur,AL MSA Decatur,IL MSA Denver-Boulder, CO SMSA Des Moines, IA MSA Detroit, MI SMSA Dothan,AL MSA Dover, DE MSA Dubuque,IA MSA Duluth-Superior, MN-WI MSA Dutchess County, NY PMSA Eau Claire, WI MSA Elkhart-Goshen, IN MSA Elmira,NY MSA Enid, OK MSA Evansville-Henderson, IN-KY MSA Fargo-Moorhead, ND-MN MSA |

| 2600 | Fitchburg-Leominster, MA | MSA | 3680 | Johnstown, PA MSA |
|------|------------------------------------|----------|------|---------------------------------------|
| 2620 | Flagstaff, AZ-UT MSA | .1211 | 3700 | Jonesboro, AR MSA |
| 2640 | Flint, MI MSA | | 3710 | Joplin,MO MSA |
| 2650 | Florence, AL MSA | | 3720 | Kalamazoo-Battle Creek, MI MSA |
| 2655 | Florence, SC MSA | | 3740 | Kankakee, IL MSA |
| 2670 | | MSA | 3760 | Kansas City, MO-KS MSA |
| 2680 | | SMSA | 3800 | Kenosha, WI SMSA |
| 2700 | • | MSA | 3810 | Killeen-Temple, TX MSA |
| 2710 | | MSA | 3840 | Knoxville, TN MSA |
| 2720 | Fort Smith, AR-OK MSA | | 3850 | Kokomo,IN MSA |
| 2750 | Fort Walton Beach, FL MSA | | 3870 | La Crosse, WI-MN MSA |
| 2760 | Fort Wayne, IN MSA | | 3880 | Lafayette, LA MSA |
| 2800 | Fort Worth, TX SMSA | | 3920 | Lafayette, IN MSA |
| 2840 | Fresno,CA MSA | | 3960 | Lake Charles, LAMSA |
| 2880 | Gadsden,AL MSA | | 3980 | Lakeland-Winter Haven, FL MSA |
| 2900 | Gainesville, FL MSA | | 4000 | Lancaster, PA MSA |
| 2920 | Galveston-Texas City, TX SMSA | | 4040 | Lansing-East Lansing, MI MSA |
| 2960 | Gary-Hammond-East Chicago, IN S | SMSA | 4080 | Laredo,TX MSA |
| 2975 | Glens Falls, NY MSA | | 4100 | Las Cruces, NM MSA |
| 2980 | Goldsboro, NC MSA | | 4120 | Las Vegas, NV-AZ MSA |
| 2985 | Grand Forks, ND-MN MSA | | 4150 | Lawrence, KS MSA |
| 2995 | Grand Junction, CO MSA | | 4160 | Lawrence-Haverhill, MA-NH SMSA |
| 3000 | Grand Rapids-Muskegon-Holland, M | 11 | 4200 | Lawton,OK MSA |
| 2000 | MSA | | 4240 | Lewiston-Auburn, ME MSA |
| 3040 | Great Falls, MT MSA | | 4280 | Lexington, KY MSA |
| 3060 | Greeley,CO MSA | | 4320 | Lima, OH MSA |
| 3080 | Green Bay, WI MSA | | 4360 | Lincoln,NE MSA |
| 3120 | GreensboroWinston-SalemHigh I | Point NC | 4400 | Little Rock-North Little Rock, AR MSA |
| | MSA | | 4420 | Longview-Marshall, TX MSA |
| 3150 | Greenville, NC MSA | | 4480 | Los Angeles-Long Beach, CA SMSA |
| 3160 | Greenville-Spartanburg-Anderson, S | C | 4520 | Louisville, KY-IN MSA |
| | MSA | | 4560 | Lowell, MA-NH SMSA |
| 3180 | Hagerstown, MD MSA | | 4600 | Lubbock,TX MSA |
| 3200 | | SMSA | 4640 | Lynchburg, VA MSA |
| 3240 | | MSA | 4680 | Macon, GA MSA |
| 3280 | Hartford, CT MSA | | 4720 | Madison,WI MSA |
| 3285 | Hattiesburg, MS MSA | | 4760 | Manchester, NH MSA |
| 3290 | | MSA | 4800 | Mansfield, OH MSA |
| 3320 | Honolulu, HI MSA | | 4840 | Mayaguez, PR MSA |
| 3350 | Houma, LA MSA | | 4880 | McAllen-Edinburg-Mission, TX MSA |
| 3360 | Houston, TX SMSA | | 4890 | Medford-Ashland, OR MSA |
| 3400 | Huntington-Ashland, WV-KY-OH M | MSA | 4900 | Melbourne-Titusville-Palm Bay, FL |
| 3440 | Huntsville, AL MSA | | | MSA |
| 3480 | Indianapolis, IN MSA | | 4920 | Memphis,TN-AR-MS MSA |
| 3500 | Iowa City, IA MSA | | 4940 | Merced,CA MSA |
| 3520 | Jackson,MI MSA | | 5000 | Miami, FL SMSA |
| 3560 | Jackson, MS MSA | | 5015 | Middlesex-Somerset-Hunterdon, NJ |
| 3580 | Jackson,TN MSA | | | PMSA |
| 3600 | Jacksonville, FL MSA | | 5080 | Milwaukee, WI SMSA |
| 3605 | Jacksonville, NC MSA | | 5120 | Minneapolis-St. Paul, MN-WI MSA |
| 3610 | Jamestown, NY MSA | | 5140 | Missoula, MT MSA |
| 3620 | Janesville-Beloit, WI MSA | | 5160 | Mobile,AL MSA |
| 3640 | Jersey City, NJ SMSA | | 5170 | Modesto,CA MSA |
| 3660 | JohnsonCity-Kingsport-Bristol, TN- | VA | 5190 | Monmouth-Ocean, NJ PMSA |
| | MSA | | 5200 | Monroe,LA MSA |
| | | | | |

| 5240 | Montgomery, AL MSA | 6800 | Roanoke,VA MSA |
|--------------|--|--------------|--|
| 5280 | Muncie,IN MSA | 6820 | Rochester, MN MSA |
| 5330 | Myrtle Beach, SCMSA | 6840 | Rochester, NY MSA |
| 5345 | Naples,FL MSA | 6880 | Rockford, IL MSA |
| 5350 | Nashua, NH SMSA | 6895 | Rocky Mount, NC MSA |
| 5360 | Nashville, TN MSA | 6920 | Sacramento, CA MSA |
| 5380 | Nassau-Suffolk, NY SMSA | 6960 | Saginaw-Bay City-Midland, MI MSA |
| 5400 | New Bedford, MA MSA | 6980 | St. Cloud, MN MSA |
| 5480 | New Haven-Meriden, CT MSA | 7000 | St. Joseph, MO MSA |
| 5520 | New London-Norwich, CT-RI MSA | 7040 | St. Louis, MO-IL MSA |
| 5560 | New Orleans, LA MSA | 7080 | Salem, OR MSA |
| 5600 | New York, NY-NJ SMSA | 7120 | Salinas,CA MSA |
| 5640 | Newark, NJ SMSA | 7160 | Salt Lake City-Ogden, UT MSA |
| 5660 | Newburgh-Middletown, NY SMSA | 7200 | San Angelo, TX MSA |
| 5720 | Norfolk-Virginia Beach-Newport News, VA- | 7240 | San Antonio, TX MSA |
| NC | MSA | 7320 | San Diego, CA MSA |
| 5775 | Oakland, CA PMSA | 7360 | San Francisco-Oakland, CA SMSA |
| 5790 | Ocala, FL MSA | 7400 | San Jose, CA SMSA |
| 5800 | Odessa-Midland, TX MSA | 7440 | San Juan, PR SMSA |
| 5880 | | | |
| | OklahomaCity, OK MSA | 7460 | San LuisObispo-Atascadero-Paso Robles, CA |
| 5910 | Olympia,WA MSA | 7400 | MSA |
| 5920 | Omaha, NE-IA MSA | 7480 | Santa Barbara-Santa Maria-Lompoc, CA |
| 5945 | Orange County, CA PMSA | 7.405 | MSA |
| 5960 | Orlando,FL MSA | 7485 | Santa Cruz, CA SMSA |
| 5990 | Owensboro, KY MSA | 7490 | Santa Fe, NM MSA |
| 6015 | Panama City, FL MSA | 7500 | Santa Rosa, CA SMSA |
| 6020 | Parkersburg-Marietta, WV-OH MSA | 7510 | Sarasota-Bradenton, FL MSA |
| 6080 | Pensacola, FL MSA | 7520 | Savannah, GA MSA |
| 6120 | Peoria-Pekin, IL MSA | 7560 | ScrantonWilkes-BarreHazleton, PA |
| 6160 | Philadelphia, PA-NJ SMSA | | MSA |
| 6200 | Phoenix-Mesa, AZ MSA | 7600 | Seattle-Everett, WA SMSA |
| 6240 | Pine Bluff, AR MSA | 7610 | Sharon,PA MSA |
| 6280 | Pittsburgh, PA MSA | 7620 | Sheboygan, WI MSA |
| 6320 | Pittsfield, MA MSA | 7640 | Sherman-Denison, TX MSA |
| 6340 | Pocatello, ID MSA | 7680 | Shreveport-Bossier City, LA MSA |
| 6360 | Ponce, PR MSA | 7720 | Sioux City, IA-NE MSA |
| 6400 | Portland, ME MSA | 7760 | Sioux Falls, SD MSA |
| 6440 | Portland, OR-WA SMSA | 7800 | South Bend, IN MSA |
| 6450 | Portsmouth-Dover-Rochester, NH-ME | 7840 | Spokane,WA MSA |
| | MSA | 7880 | Springfield, IL MSA |
| 6480 | Providence-Fall River-Warwick, RI-MA | 7920 | Springfield, MO MSA |
| | MSA | 8000 | Springfield, MA MSA |
| 6520 | Provo-Orem, UT MSA | 8040 | Stamford, CT SMSA |
| 6560 | Pueblo,CO MSA | 8050 | State College, PAMSA |
| 6580 | Punta Gorda, FL MSA | 8080 | Steubenville-Weirton, OH-WV MSA |
| 6600 | Racine, WI SMSA | 8120 | Stockton-Lodi, CA MSA |
| 6640 | Raleigh-Durham-Chapel Hill, NC MSA | 8140 | Sumter, SC MSA |
| 6660 | Rapid City, SD MSA | 8160 | Syracuse, NY MSA |
| 6680 | Reading, PA MSA | 8200 | Tacoma, WA SMSA |
| 6690 | Redding,CA MSA | 8240 | Tallahassee, FL MSA |
| 6720 | Reno, NV MSA | 8240 | Tampa-St. Petersburg-Clearwater, FL |
| 6740 | | 0200 | MSA |
| | Richland-Kennewick-Pasco, WA MSA | 9220 | |
| 6760 6780 | Richmond-Petersburg, VAMSA | 8320 | Terre Haute, IN MSA |
| | | 0260 | Toyorkono TV Toyorkono AD MCA |
| 0780 | Riverside-San Bernardino-Ontario, CA SMSA | 8360 8400 | Texarkana, TX-Texarkana, AR MSA Toledo,OH MSA |

| 8440 | Topeka,KS | MSA | |
|------|--------------------|------------------|------|
| 8480 | Trenton, NJ | SMSA | |
| 8520 | Tucson,AZ | MSA | |
| 8560 | Tulsa, OK | MSA | |
| 8600 | Tuscaloosa, AL | MSA | |
| 8640 | Tyler, TX | MSA | |
| 8680 | Utica-Rome, NY | MSA | |
| 8720 | Vallejo-Fairfield- | -Napa, CA | SMSA |
| 8735 | Ventura, CA | PMSA | |
| 8750 | Victoria, TX | MSA | |
| 8760 | Vineland-Millvill | le-Bridgeton, NJ | SMSA |
| 8780 | Visalia-Tulare-Po | orterville, CA | MSA |
| 8800 | Waco, TX | MSA | |
| 8840 | Washington, DC- | -MD-VA MSA | |
| 8880 | Waterbury, CT | MSA | |
| 8920 | Waterloo-Cedar I | Falls, IA MSA | |
| 8940 | Wausau,WI | MSA | |
| 8960 | West Palm Beach | n-Boca Raton, FL | MSA |
| 9000 | Wheeling, WV-C | OH MSA | |
| 9040 | Wichita,KS | MSA | |
| 9080 | WichitaFalls, TX | MSA | |
| 9140 | Williamsport, PA | MSA | |
| 9160 | Wilmington, DE- | NJ-MD SMSA | |
| 9200 | Wilmington, NC | MSA | |
| 9240 | Worcester, MA | MSA | |
| 9260 | Yakima,WA | MSA | |
| 9270 | Yolo, CA | PMSA | |
| 9280 | York, PA | MSA | |
| 9320 | Youngstown-War | rren, OH MSA | |
| 9340 | Yuba City, CA | MSA | |
| 9360 | Yuma, AZ | MSA | |
| | | | |

Updates for the Lookup GXE

Many people are surprised to find out that ZIP Codes change regularly. The USPS updates its database on a monthly basis. You can purchase the updated information from ZIP Code Download as needed

To update your database, you need to purchase the USA 5-digit ZIP Code Database, Commercial Edition from ZIP Code Download. Information on this database is found on <u>our website</u>.

After you have purchased an update, you will need to download the Microsoft Access 97 or later version of the database. After you download and extract the data, replace the database in the Lookup GXE folder with the new database you purchased.

